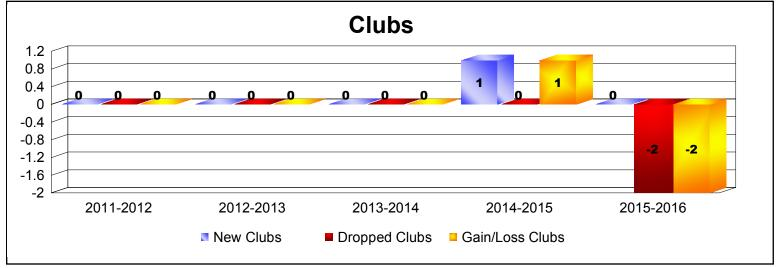
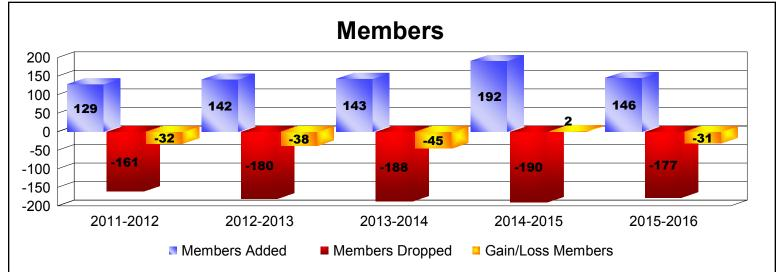
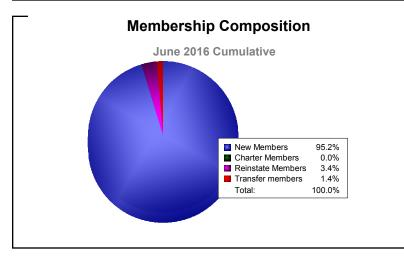
District 1 M

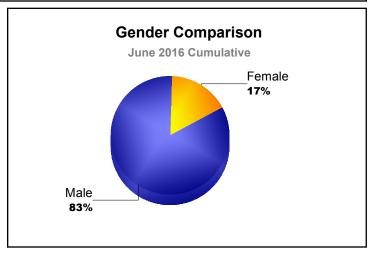
As of June 2016 Cumulative

Year	New Clubs	Dropped Clubs	Gain/ Loss Clubs	New Members	Charter Members	Reinstate Members	Transfer Members	Total Member Added	Total Members Dropped	Gain/ Loss Members
2011-2012	0	0	0	127	0	2	0	129	-161	-32
2012-2013	0	0	0	131	0	1	10	142	-180	-38
2013-2014	0	0	0	128	0	9	6	143	-188	-45
2014-2015	1	0	1	120	31	37	4	192	-190	2
2015-2016	0	-2	-2	139	0	5	2	146	-177	-31
Average	0	0	0	129	6	11	4	150	-179	-29









MBR0065 Page 1 of 1 9/15/2016 10:45:08AM